### Q1 What school does your child currently attend?

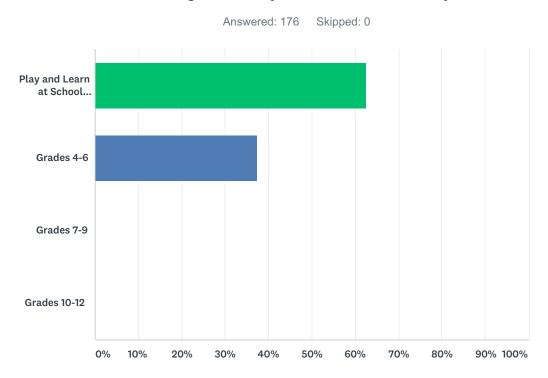
		1	Answere	d: 176	Skipped	d: 0		
A.L. Horton Elementary								
Andrew School								
Ardrossan Elementary								
Ardrossan Junior Senio								
Bev Facey Community High								
Brentwood Elementary								
Bruderheim School								
Clover Bar Junior High								
Davidson Creek Elementary								
École Campbelltown								
École Parc Élémentaire								
F.R. Haythorne Junior High								
Fort Saskatchewan								
Fort Saskatchewan								
Fort Saskatchewan								
Fultonvale Elementary								
Glen Allan Elementary								
James Mowat Elementary								
Lakeland Ridge								



ANSWER CHOICES	RESPONSES	
A.L. Horton Elementary	0.00%	0
Andrew School	0.00%	0
Ardrossan Elementary	0.00%	0
Ardrossan Junior Senior High	0.00%	0
Bev Facey Community High	0.00%	0
Brentwood Elementary	0.00%	0
Bruderheim School	0.00%	0
Clover Bar Junior High	0.00%	0
Davidson Creek Elementary	0.00%	0
École Campbelltown	100.00%	176
École Parc Élémentaire	0.00%	0
F.R. Haythorne Junior High	0.00%	0
Fort Saskatchewan Christian	0.00%	0
Fort Saskatchewan Elementary	0.00%	0
Fort Saskatchewan Senior High	0.00%	0
Fultonvale Elementary Junior High	0.00%	0
Glen Allan Elementary	0.00%	0
James Mowat Elementary	0.00%	0
Lakeland Ridge	0.00%	0
Lamont Elementary	0.00%	0
Lamont High	0.00%	0
Mills Haven Elementary	0.00%	0
Mundare School	0.00%	0
Next Step/Outreach	0.00%	0
Pine Street Elementary	0.00%	0
Rudolph Hennig Junior High	0.00%	0
Salisbury Composite High	0.00%	0
Sherwood Heights Junior High	0.00%	0
SouthPointe School	0.00%	0
Strathcona Christian Academy Elementary	0.00%	0
Strathcona Christian Academy Secondary	0.00%	0
Uncas Elementary	0.00%	0
Vegreville Composite High	0.00%	0
Wes Hosford Elementary	0.00%	0

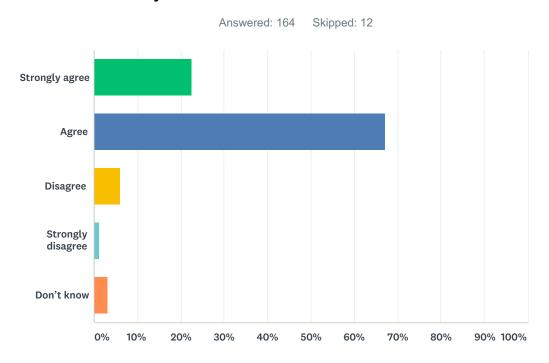
Westboro Elementary	0.00%	0
Win Ferguson Elementary	0.00%	0
Woodbridge Farms Elementary	0.00%	0
Wye Elementary	0.00%	0
TOTAL		176

### Q2 What grade is your child currently in?



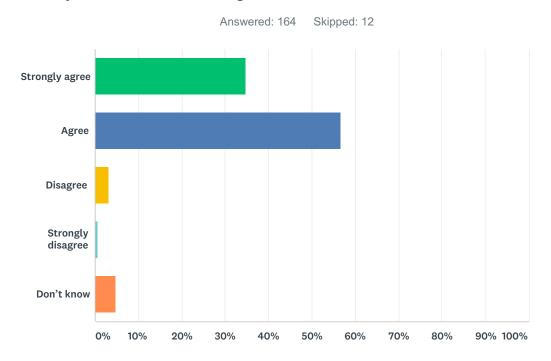
ANSWER CHOICES	RESPONSES	
Play and Learn at School (PALS)KindergartenGrades 1-3	62.50%	110
Grades 4-6	37.50%	66
Grades 7-9	0.00%	0
Grades 10-12	0.00%	0
TOTAL		176

### Q3 My child's individual needs are met.



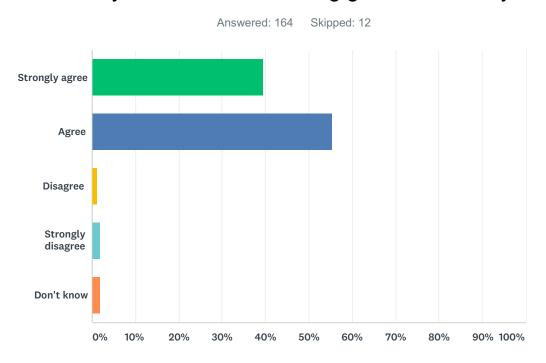
ANSWER CHOICES	RESPONSES	
Strongly agree	22.56%	37
Agree	67.07%	110
Disagree	6.10%	10
Strongly disagree	1.22%	2
Don't know	3.05%	5
TOTAL		164

### Q4 My child is encouraged at school to do his or her best.



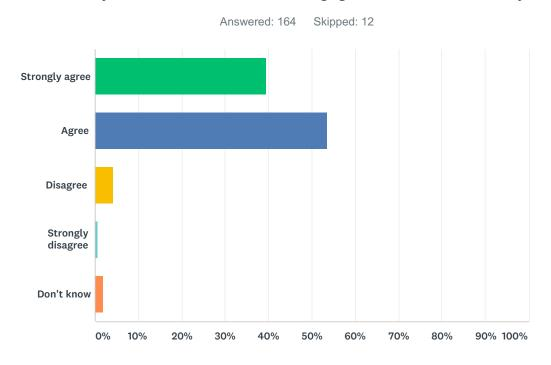
ANSWER CHOICES	RESPONSES	
Strongly agree	34.76%	57
Agree	56.71%	93
Disagree	3.05%	5
Strongly disagree	0.61%	1
Don't know	4.88%	8
TOTAL		164

### Q5 My child is demonstrating growth in literacy.



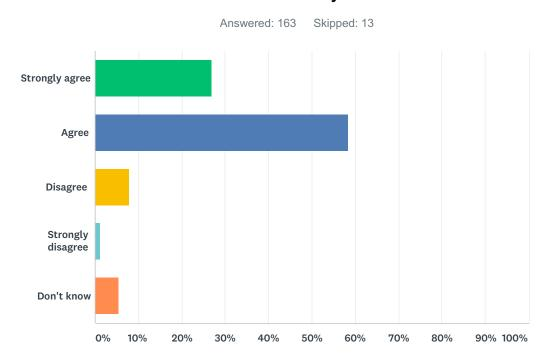
ANSWER CHOICES	RESPONSES	
Strongly agree	39.63%	65
Agree	55.49%	91
Disagree	1.22%	2
Strongly disagree	1.83%	3
Don't know	1.83%	3
TOTAL		164

### Q6 My child is demonstrating growth in numeracy.



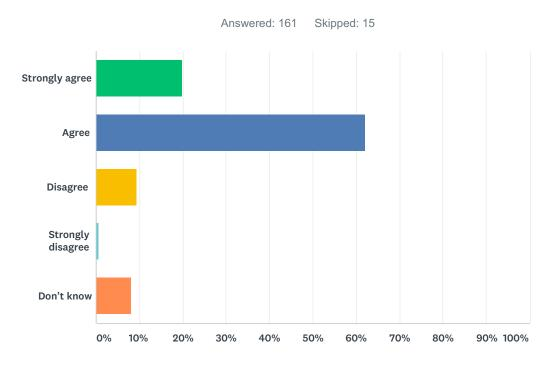
ANSWER CHOICES	RESPONSES	
Strongly agree	39.63%	65
Agree	53.66%	88
Disagree	4.27%	7
Strongly disagree	0.61%	1
Don't know	1.83%	3
TOTAL		164

# Q7 My child has an understanding of First Nations, Métis and Inuit culture and history.



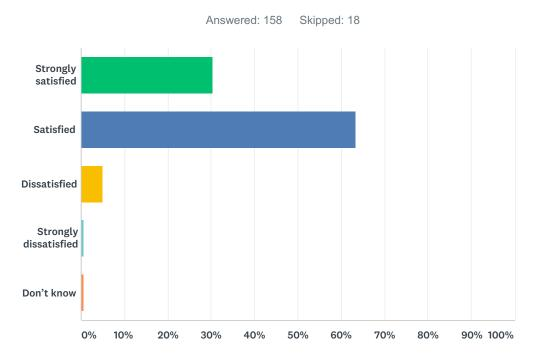
ANSWER CHOICES	RESPONSES	
Strongly agree	26.99%	44
Agree	58.28%	95
Disagree	7.98%	13
Strongly disagree	1.23%	2
Don't know	5.52%	9
TOTAL		163

### Q8 My child is being taught knowledge, skills and attitudes necessary to be successful in life.



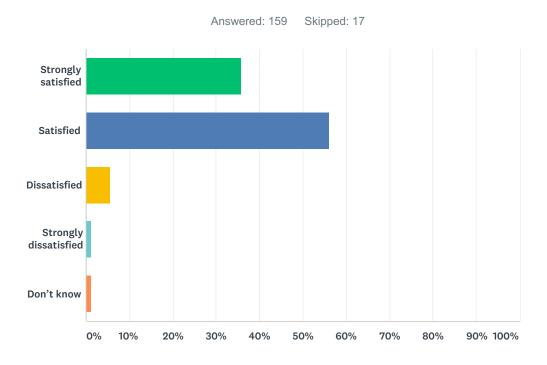
ANSWER CHOICES	RESPONSES	
Strongly agree	19.88%	32
Agree	62.11%	100
Disagree	9.32%	15
Strongly disagree	0.62%	1
Don't know	8.07%	13
TOTAL		161

# Q9 How satisfied are you with the quality of education your child is receiving at his or her school?



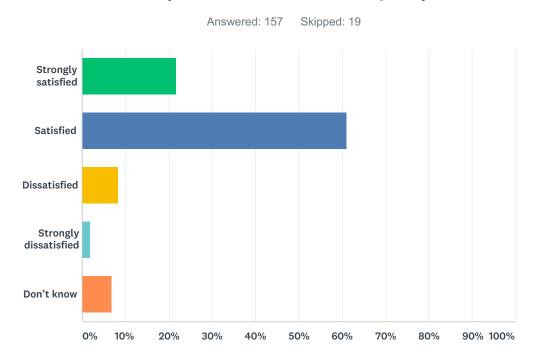
ANSWER CHOICES	RESPONSES	
Strongly satisfied	30.38%	48
Satisfied	63.29%	100
Dissatisfied	5.06%	8
Strongly dissatisfied	0.63%	1
Don't know	0.63%	1
TOTAL		158

### Q10 How satisfied are you with the quality of teaching at your child's school?



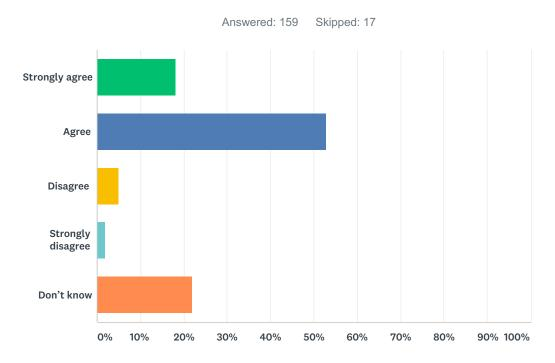
ANSWER CHOICES	RESPONSES	
Strongly satisfied	35.85%	57
Satisfied	55.97%	89
Dissatisfied	5.66%	9
Strongly dissatisfied	1.26%	2
Don't know	1.26%	2
TOTAL		159

### Q11 How satisfied are you with the leadership in your child's school?



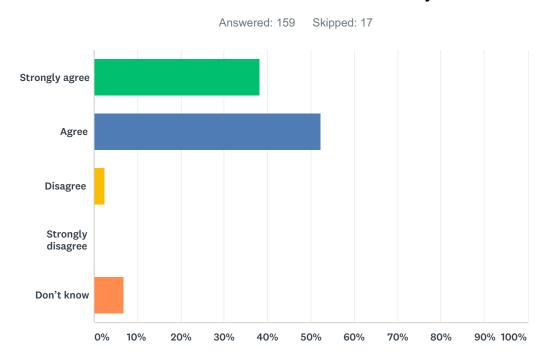
ANSWER CHOICES	RESPONSES	
Strongly satisfied	21.66%	34
Satisfied	61.15%	96
Dissatisfied	8.28%	13
Strongly dissatisfied	1.91%	3
Don't know	7.01%	11
TOTAL		157

### Q12 The rights and responsibilities of citizenship are reinforced in my child's school.



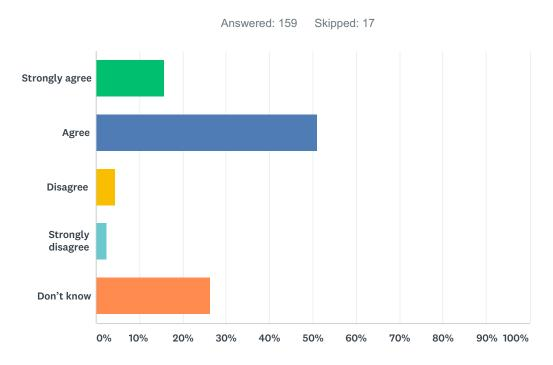
ANSWER CHOICES	RESPONSES	
Strongly agree	18.24%	29
Agree	52.83%	84
Disagree	5.03%	8
Strongly disagree	1.89%	3
Don't know	22.01%	35
TOTAL		159

### Q13 The school staff care about my child.



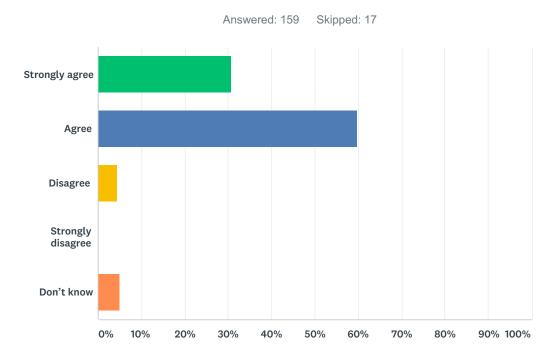
ANSWER CHOICES	RESPONSES	
Strongly agree	38.36%	61
Agree	52.20%	83
Disagree	2.52%	4
Strongly disagree	0.00%	0
Don't know	6.92%	11
TOTAL		159

### Q14 Discipline is handled in a fair and reasonable manner in my child's school.



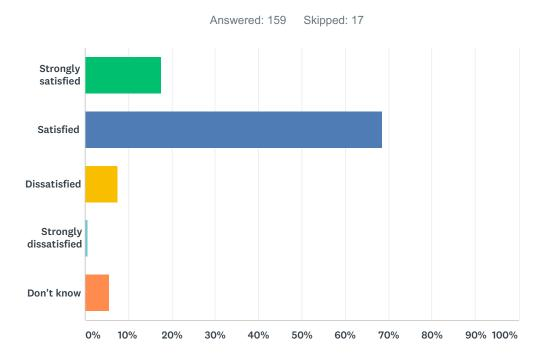
ANSWER CHOICES	RESPONSES	
Strongly agree	15.72%	25
Agree	50.94%	81
Disagree	4.40%	7
Strongly disagree	2.52%	4
Don't know	26.42%	42
TOTAL		159

### Q15 My child's school is safe.



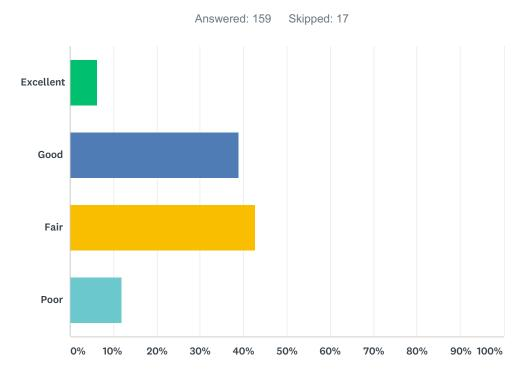
ANSWER CHOICES	RESPONSES	
Strongly agree	30.82%	49
Agree	59.75%	95
Disagree	4.40%	7
Strongly disagree	0.00%	0
Don't know	5.03%	8
TOTAL		159

# Q16 How satisfied are you with the resources available to support your child's learning?



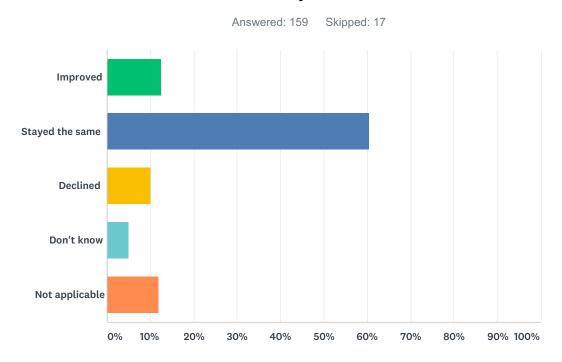
ANSWER CHOICES	RESPONSES	
Strongly satisfied	17.61%	28
Satisfied	68.55%	109
Dissatisfied	7.55%	12
Strongly dissatisfied	0.63%	1
Don't know	5.66%	9
TOTAL		159

### Q17 How would you rate the physical condition of your child's school?



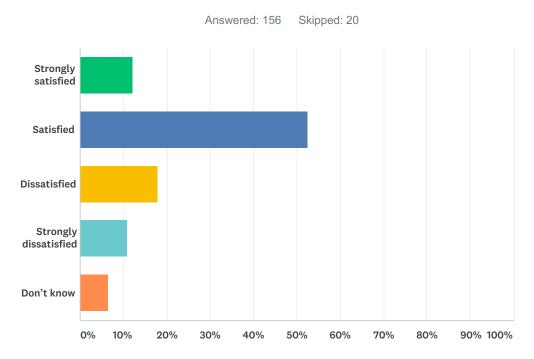
ANSWER CHOICES	RESPONSES	
Excellent	6.29%	10
Good	38.99%	62
Fair	42.77%	68
Poor	11.95%	19
TOTAL		159

# Q18 In your opinion, has the quality of education your child has experienced at school improved, stayed the same or declined in the past three years?



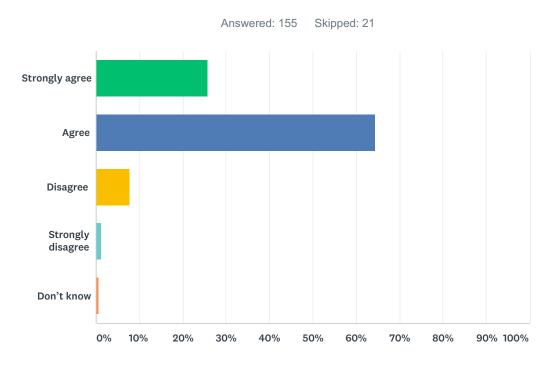
ANSWER CHOICES	RESPONSES	
Improved	12.58%	20
Stayed the same	60.38%	96
Declined	10.06%	16
Don't know	5.03%	8
Not applicable	11.95%	19
TOTAL		159

# Q19 How satisfied are you with the opportunity to be involved in decisions at your child's school?



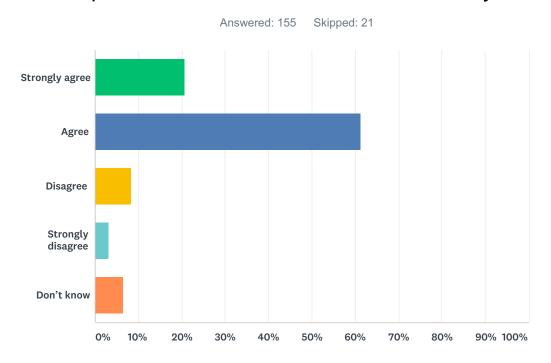
ANSWER CHOICES	RESPONSES	
Strongly satisfied	12.18%	19
Satisfied	52.56%	82
Dissatisfied	17.95%	28
Strongly dissatisfied	10.90%	17
Don't know	6.41%	10
TOTAL		156

### Q20 The school keeps me informed about my child's progress and achievement.



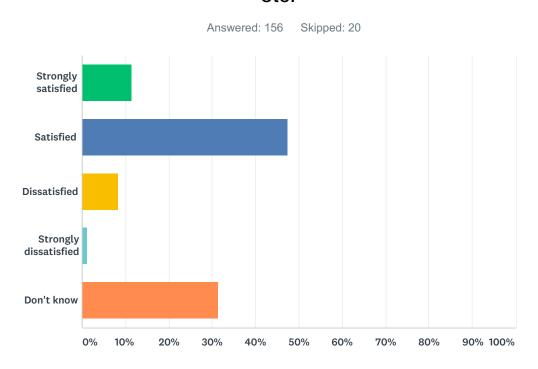
ANSWER CHOICES	RESPONSES	
Strongly agree	25.81%	40
Agree	64.52%	100
Disagree	7.74%	12
Strongly disagree	1.29%	2
Don't know	0.65%	1
TOTAL		155

#### Q21 There is open and honest communication within my child's school.



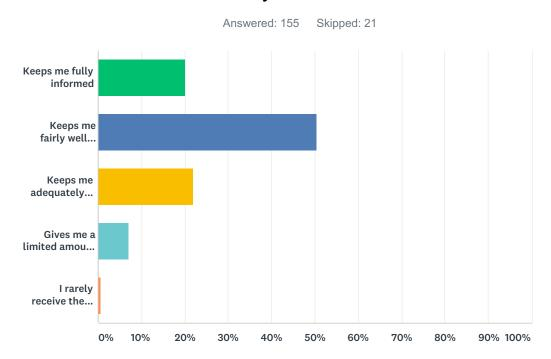
ANSWER CHOICES	RESPONSES	
Strongly agree	20.65%	32
Agree	61.29%	95
Disagree	8.39%	13
Strongly disagree	3.23%	5
Don't know	6.45%	10
TOTAL		155

Q22 How satisfied are you with the community partnerships that may be established at your school? For example: Saffron, KEYS program, Green Certificate, lunch programs, after-school programs, RAP, Tools for School, Scratch Day, Entrepreneurial Adventure, scholarships/grants, etc.



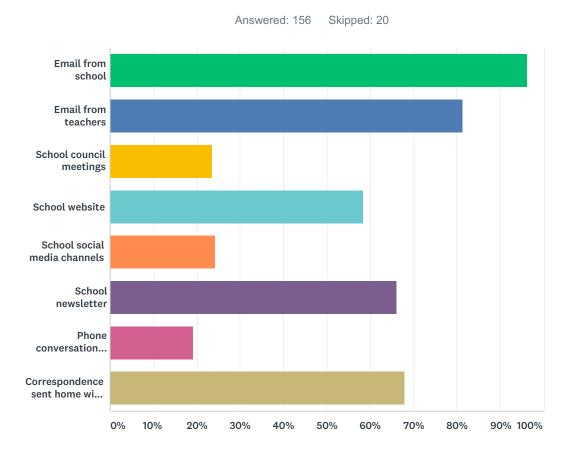
ANSWER CHOICES	RESPONSES	
Strongly satisfied	11.54%	18
Satisfied	47.44%	74
Dissatisfied	8.33%	13
Strongly dissatisfied	1.28%	2
Don't know	31.41%	49
TOTAL		156

Q23 Elk Island Public Schools appreciates the opportunity to stay connected with parents about news, activities, programs and other matters of importance. What is your impression of the communication you receive from your child's school?



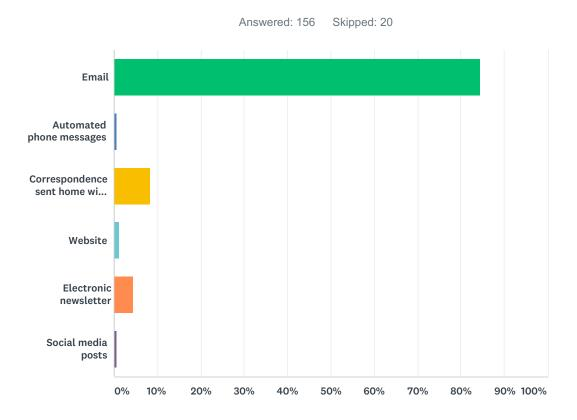
ANSWER CHOICES	RESPONSES	
Keeps me fully informed	20.00%	31
Keeps me fairly well informed	50.32%	78
Keeps me adequately informed	21.94%	34
Gives me a limited amount of information	7.10%	11
I rarely receive the information I need	0.65%	1
TOTAL		155

# Q24 Do you regularly make use of the following to keep up to date on school activities, programs, etc.? Check all that apply.



ANSWER CHOICES	RESPONSES	
Email from school	96.15%	150
Email from teachers	81.41%	127
School council meetings	23.72%	37
School website	58.33%	91
School social media channels	24.36%	38
School newsletter	66.03%	103
Phone conversations with the school or teachers	19.23%	30
Correspondence sent home with your child	67.95%	106
Total Respondents: 156		

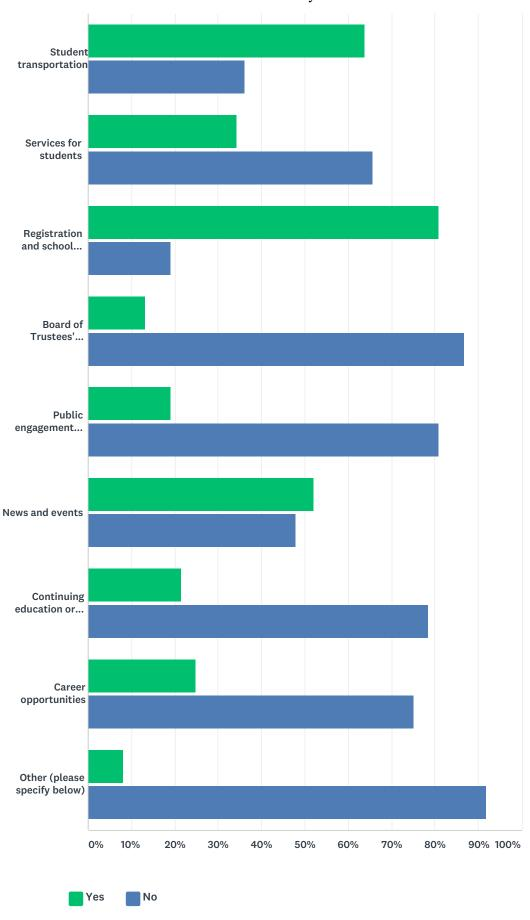
### Q25 What is your most preferred method of communication from the school and Division?



ANSWER CHOICES	RESPONSES	
Email	84.62%	132
Automated phone messages	0.64%	1
Correspondence sent home with your child	8.33%	13
Website	1.28%	2
Electronic newsletter	4.49%	7
Social media posts	0.64%	1
TOTAL		156

### Q26 Do you visit the Division website (www.eips.ca) for information on:

Answered: 156 Skipped: 20



**WEIGHTED AVERAGE** 

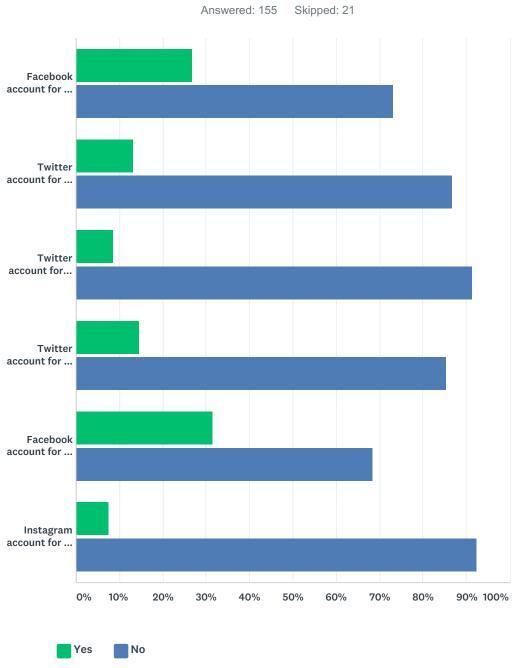
NO

YES

Student transportation	63.87%	36.13%		
	99	56	155	1.64
Services for students	34.23%	65.77%		
	51	98	149	1.34
Registration and school boundaries	81.05%	18.95%		
	124	29	153	1.81
Board of Trustees' meetings	13.10%	86.90%		
	19	126	145	1.13
Public engagement initiatives	19.05%	80.95%		
	28	119	147	1.19
News and events	52.00%	48.00%		
	78	72	150	1.52
Continuing education or summer courses	21.48%	78.52%		
	32	117	149	1.21
Career opportunities	24.83%	75.17%		
	36	109	145	1.25
Other (please specify below)	8.18%	91.82%		
	9	101	110	1.08

#	OTHER:	DATE
1	Schiom calendar	3/22/2019 3:58 PM
2	Calendar	3/22/2019 8:21 AM
3	Calendar	3/22/2019 8:13 AM
4	Calendar, PowerSchool	3/20/2019 9:12 PM
5	Division calendar	3/15/2019 10:54 PM
6		3/12/2019 9:22 AM
7	division calendar	3/12/2019 8:05 AM
8	Policies, calendar, assessment standards and procedures	3/11/2019 11:04 PM
9	Calendar	3/11/2019 2:25 PM
10		3/11/2019 1:59 PM

## Q27 The Division and schools often share news and information on social media. Do you follow:



	YES	NO	TOTAL	WEIGHTED AVERAGE
Facebook account for the Division (Facebook.com/ElkIslandPublicSchools)	26.80%	73.20%		
	41	112	153	1.27
Twitter account for the Division (@eips)	13.25%	86.75%		
	20	131	151	1.13
Twitter account for EIPS Student Transportation (@eipsST)	8.67%	91.33%		
	13	137	150	1.09
Twitter account for my child's school	14.57%	85.43%		
•	22	129	151	1.15

Facebook account for my child's school, if applicable	31.54% 47	68.46% 102	149	1.32
Instagram account for my child's school, if applicable	7.48%	92.52%		
	11	136	147	1.07